Discussion:

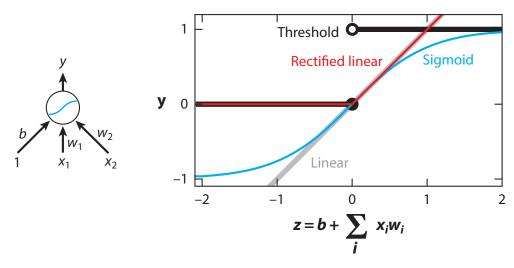
Deep Neural Networks:
A New Framework for
Modeling Biological Vision
and Brain Information
Processing

Nikolaus Kriegeskorte

Table 1 Historical progress toward understanding how the brain works

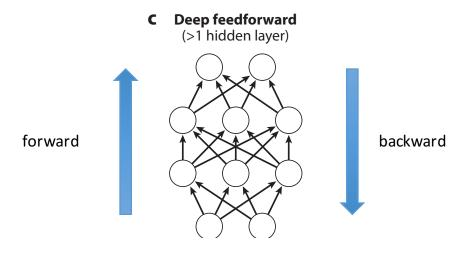
| Elements required for understanding how the brain works | | Behaviorism | Cognitive psychology | Cognitive science | Cognitive neuroscience | Classical computational neuroscience | Future cognitive computational neuroscience |
|---|--------------------------------|-------------|----------------------|-------------------|------------------------|--------------------------------------|---|
| Data | Behavioral | ✓ | \checkmark | ✓ | ✓ | ✓ | ✓ |
| | Neurophysiological | | | | √ | √ | ✓ |
| Theory | Cognitive | | ✓ | √ | ✓ | | ✓ |
| | Fully computationally explicit | | | √ | | √ | √ |
| | Neurally plausible | | | √ | | √ | ✓ |
| Explanation of real-world tasks requiring rich knowledge and complex computations | | | √ | | √ | | √ |
| Explanation of how high-level neuronal populations represent and compute | | | | | | | √ |

"Neural networks are an old idea, so what is new now?"



- Artificial neural networks for classification has been around for years
- Artificial only very loosely mimic (inspired by) biology!
- Error: Cost function (eg, mean square error) between desired output and current output of network

"Deep neural networks are an old idea, so what is new now?"



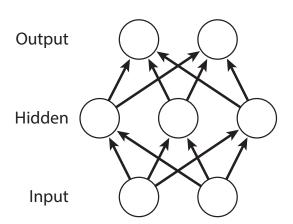
Based on Kriegeskorte, 2015

Deep artificial neural networks for classification were prominent in the late 1980s and early 1990s, with learning by back propagating the error, but fell out of favor...

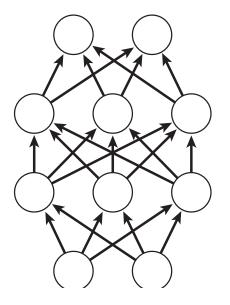
"Deep neural networks are an old idea, so what is new now?"

- Neural networks from the 1950s...
- Deep learning methods based on neural networks were around in the late 1980s and early 1990s (eg, LeCun)
- Modern versions: Huge data sets with labels, crowdsourcing, and strong machines (GPU)
- Modern versions: Clever "tricks" for the learning (LeCun, Hinton, etc.)
- Notable that some of the same people who worked on these approaches in the 1990s pushed ahead recent progress (e.g., Hinton, LeCun)

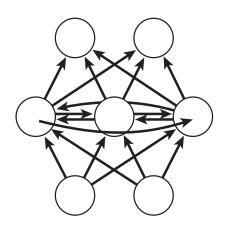
b Shallow feedforward (1 hidden layer)

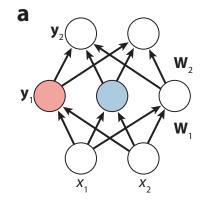


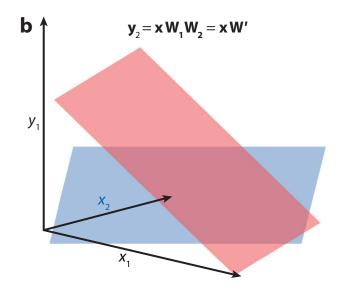
C Deep feedforward (>1 hidden layer)

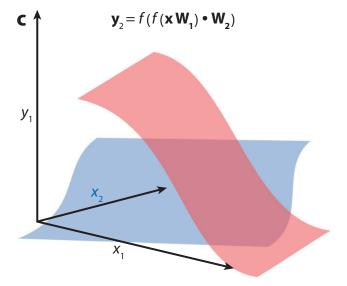


d Recurrent

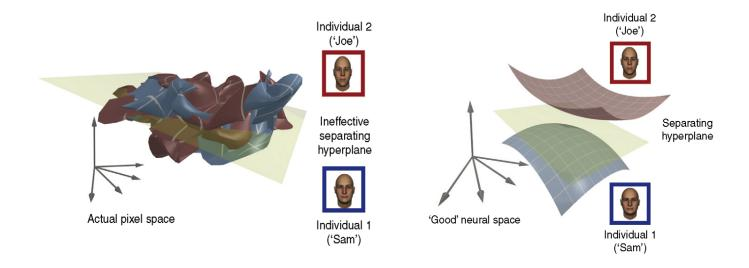






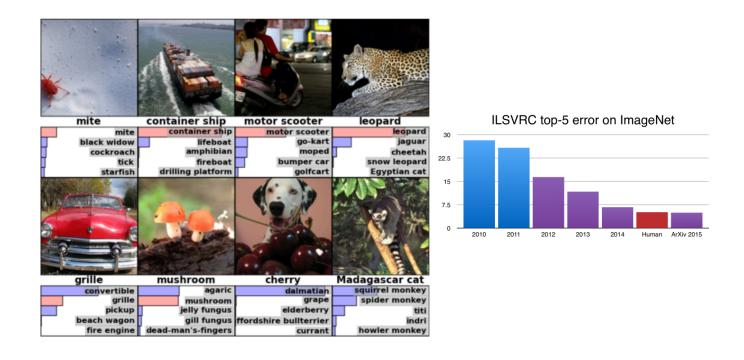


Deep Neural Networks untangling



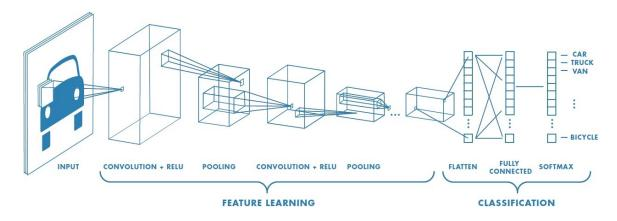
• Di Carlo and Cox, 2007

Imagenet database



• Krizhevsky, Sutskever, Hinton, 2012 (large scale learning; 1.2 million images)

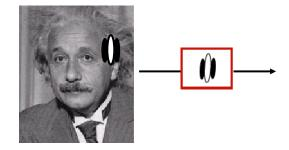
Deep learning: Convolutional Neural Networks



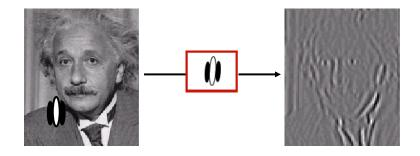
- Popularized for object recognition in computer vision
- Series of linear and nonlinear computations
- The architecture and the computations differ across artificial neural networks; common building blocks include: convolution; rectification; pooling; normalization

Figure from https://medium.com/@RaghavPrabhu/understanding-of-convolutional-neural-network-cnn-deep-learning-99760835f148

Convolutional Neural Networks: convolution

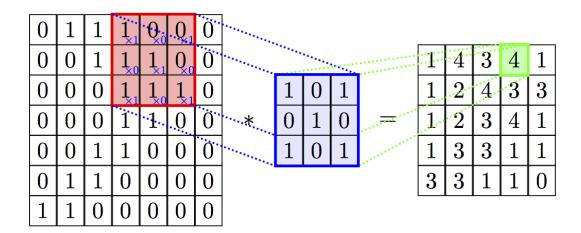


Convolutional Neural Networks: convolution

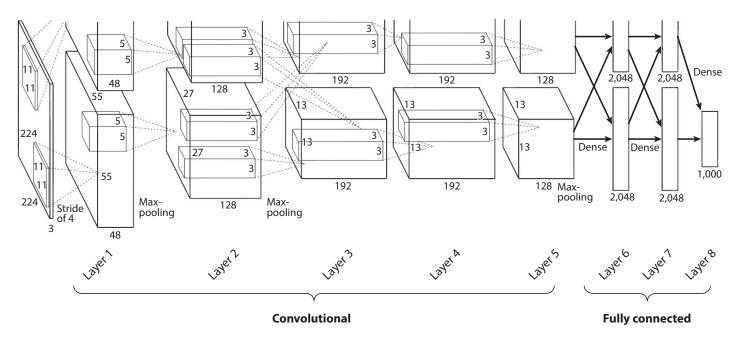


- Neural unit convolved / replicated across all spatial locations
- Amounts to sharing of weights across different locations in the image – reduces number of parameters to learn
- Each neural unit captures feature in the image (here orientation)

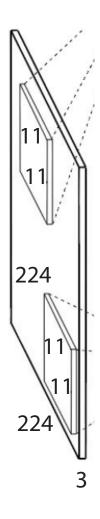
Convolutional Neural Networks: convolution



From http://cs231n.github.io/convolutional-networks/ Fei Fei, Karpathy, Johnson



• Krizhevsky, Sutskever, Hinton, 2012 (large scale learning; 1.2 million images; 5 convolutional layers)



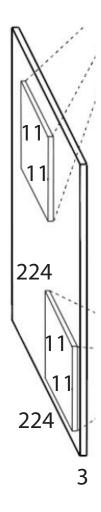
Layer 1

Learn weights and bias

One RF: 11 x 11 x 3

(3 color axes)

(11 x 11 x 3 weights and 1 bias term)



Layer 1

Learn weights and bias

One neural unit / filter: 11 x 11 x 3

(3 color axes)

Total of 96 neural unitss (each convolved/replicated along all locations)

224 224

Layer 1

Learn weights and bias

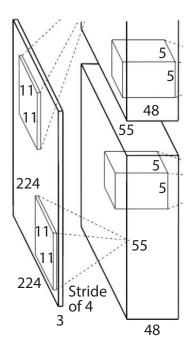
One neural unit / filter: 11 x 11 x 3 (3 color axes)

(11 x 11 x 3 weights and 1 bias term)

Total of 96 RFs (each convolved/replicated along all locations)

Number parameters = (11*11*3)*96=35k

Layer 1

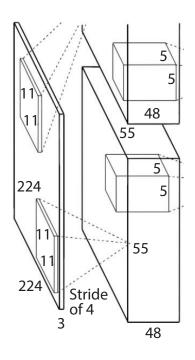


Stride of 4 between each location (reduces from 227 x 227 to 55 x 55) Note typo in original paper/figure; size is 227 and not 224

$$(227-11)/4 + 1 = 55$$

(minus 11 due to edge conditions and no zero padding)

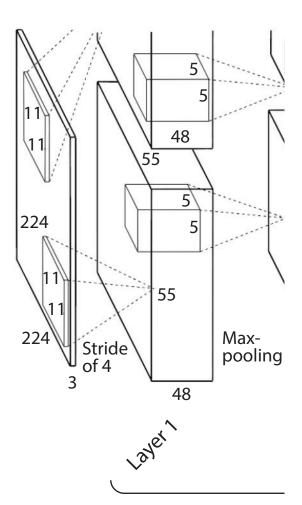
Layer 1



Stride of 4 between each location (reduces from 227 x 227 to 55 x 55) Note typo in original paper/figure (227-11)/4 + 1 = 55

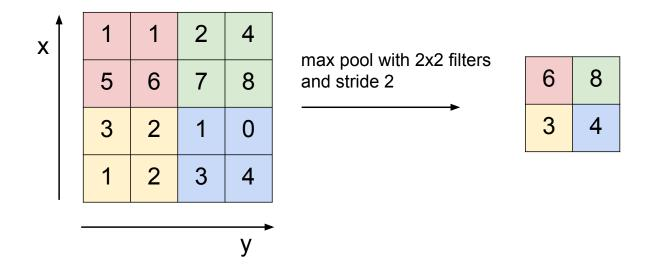
RF size = 11 Stride = 4

Conv 1 layer output: 55 x 55 x 96

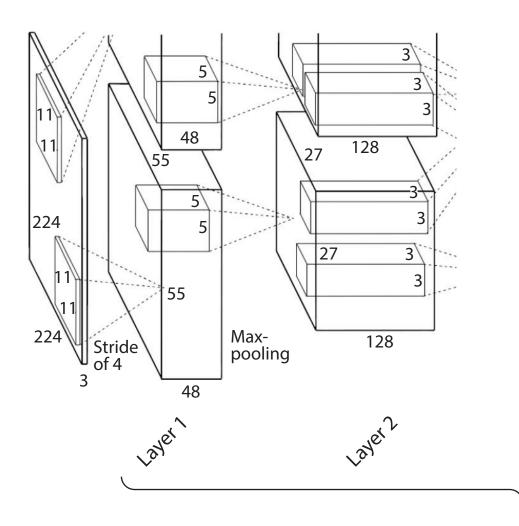


Max pooling (and then local normalization)

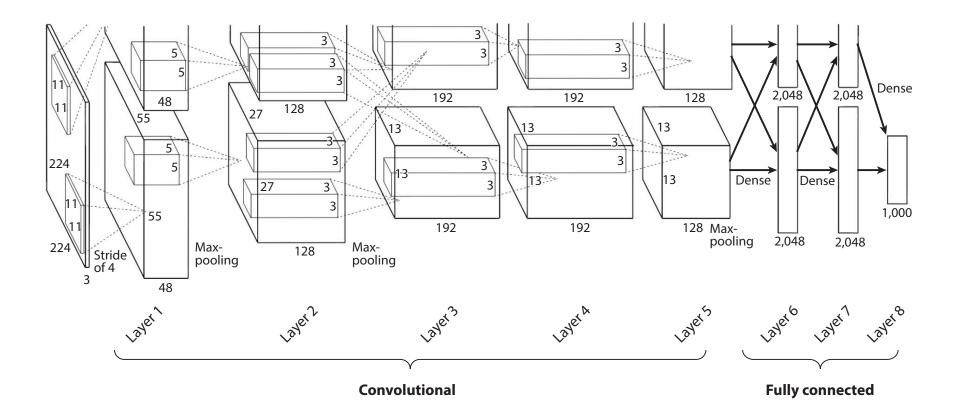
Convolutional Neural Networks: example of max pooling




From http://cs231n.github.io/convolutional-networks/
Fei Fei, Karpathy, Johnson





Max pooling: 3x3 filters Stride 2 Output size: (55-3)/2+1 = 27








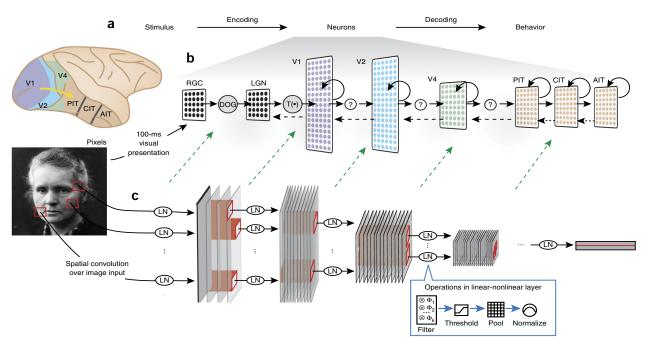






Deep neural networks and the brain

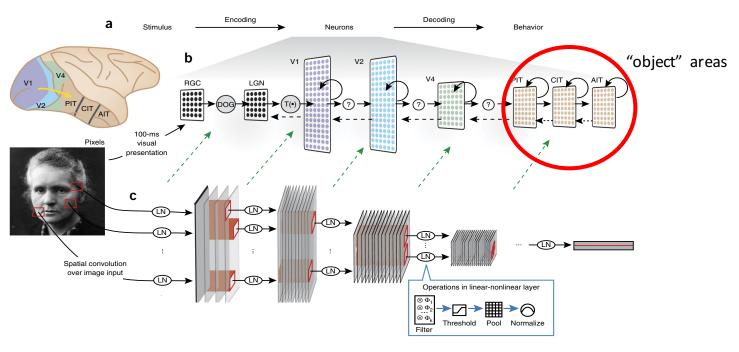
 Supervised Convolutional Neural Networks (CNNs; figure from Yamins and DiCarlo 2016)



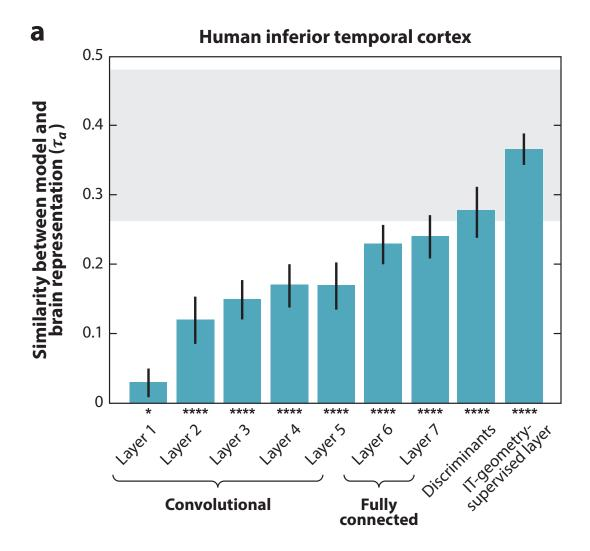
Only very loosely designed to mimic brain hierarchy

Deep neural networks and the brain

 Supervised Convolutional Neural Networks (CNNs; figure from Yamins and DiCarlo 2016)

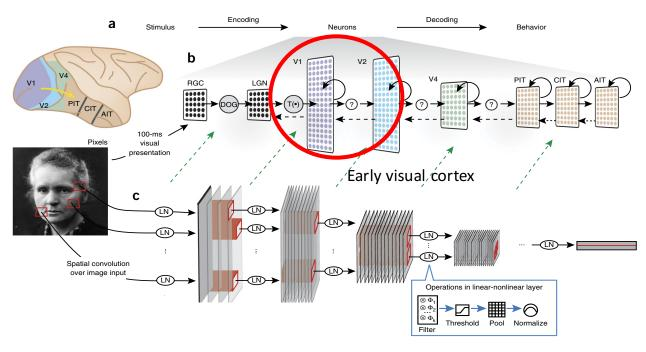


• Only very loosely designed to mimic brain hierarchy

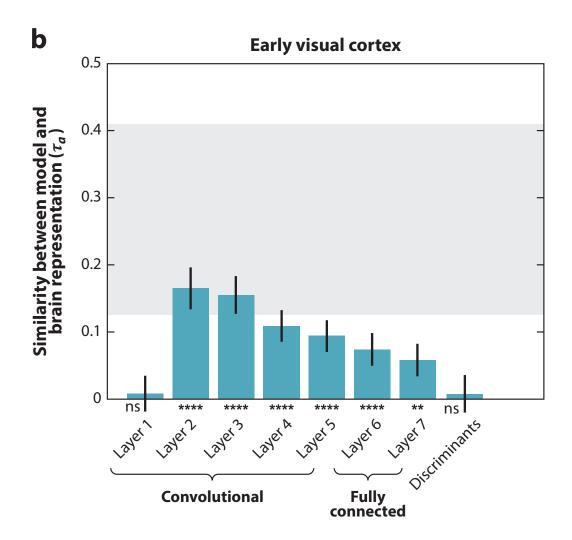


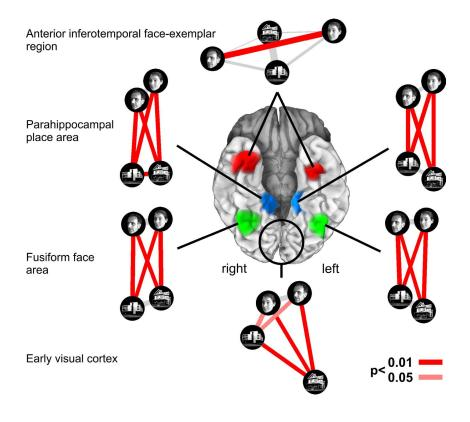
Deep neural networks and the brain

 Supervised Convolutional Neural Networks (CNNs; figure from Yamins and DiCarlo 2016)

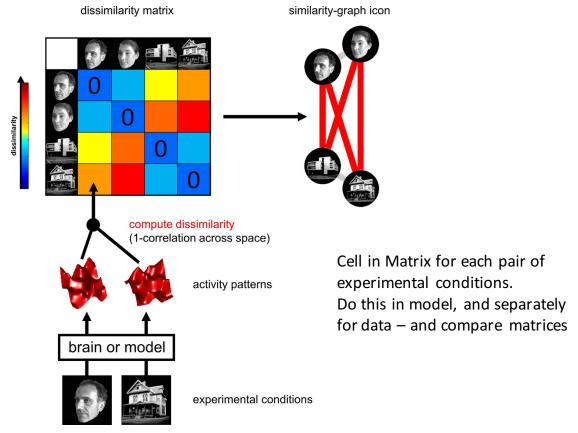


· Only very loosely designed to mimic brain hierarchy

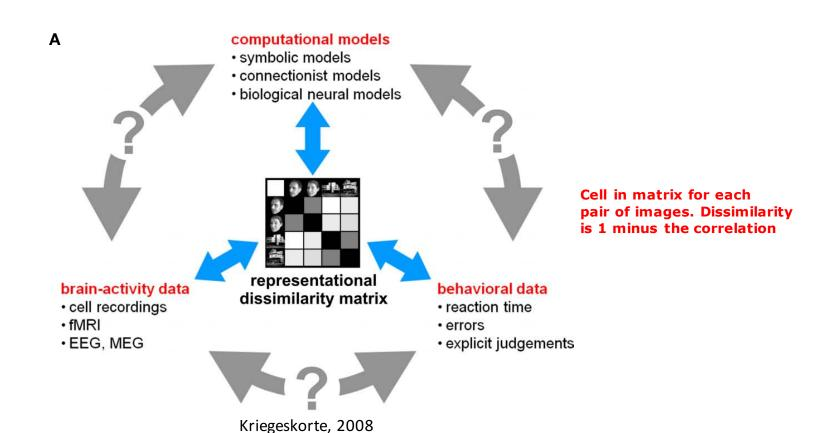




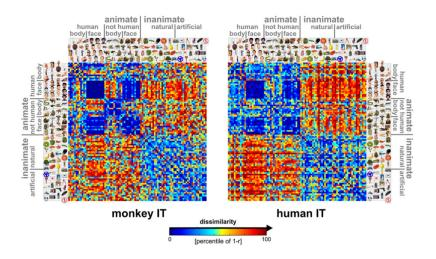
Images placed close together elicit similar response patterns; red line for significance (Kriegeskorte, 2008)



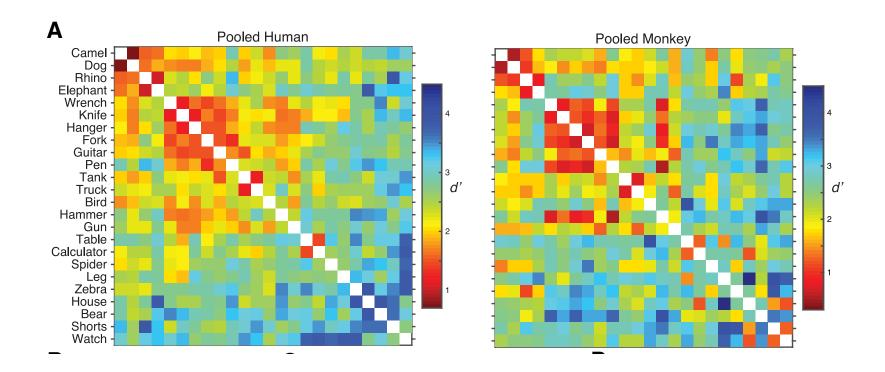
Associated activity patterns for a given image compared by spatial correlation (Kriegeskorte, 2008)



Human and Monkey "object" area IT Representational Similarity Analysis



Kriegeskorte 2008



Comparison of Object Recognition Behavior in Human and Monkey (IT): Rajalingham, Schmidt, and DiCarlo 2015



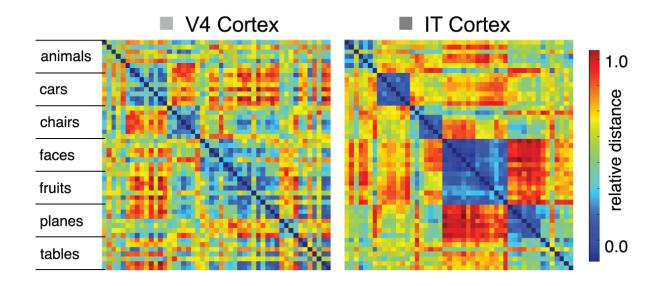


Figure 7. Object-level representational similarity analysis comparing model and neural representations to the IT multi-unit representation.

Cadieu CF, Hong H, Yamins DLK, Pinto N, Ardila D, et al. (2014) Deep Neural Networks Rival the Representation of Primate IT Cortex for Core Visual Object Recognition. PLoS Comput Biol 10(12): e1003963. doi:10.1371/journal.pcbi.1003963

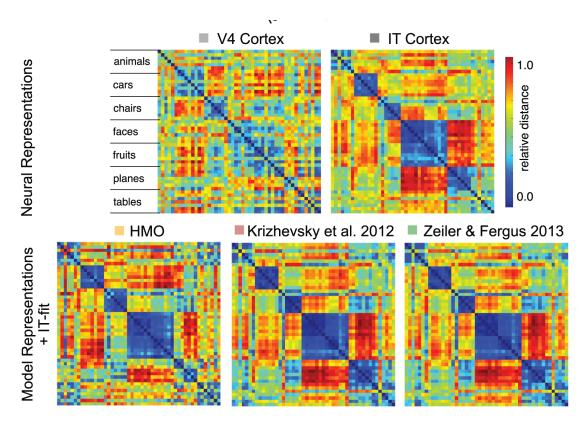


Figure 7. Object-level representational similarity analysis comparing model and neural representations to the IT multi-unit representation.

Cadieu CF, Hong H, Yamins DLK, Pinto N, Ardila D, et al. (2014) Deep Neural Networks Rival the Representation of Primate IT Cortex for Core Visual Object Recognition. PLoS Comput Biol 10(12): e1003963. doi:10.1371/journal.pcbi.1003963

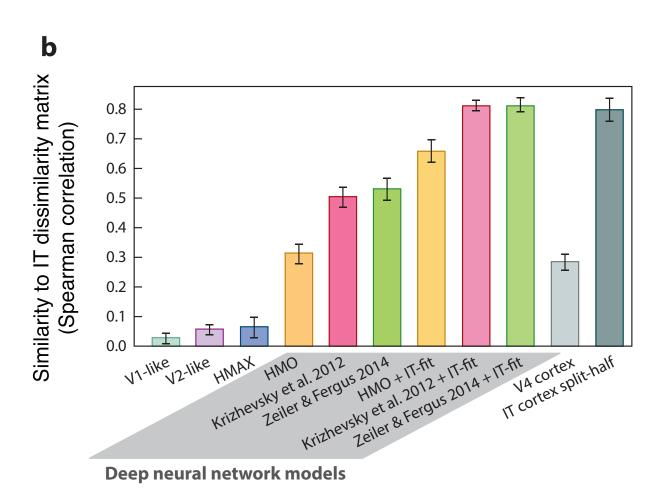
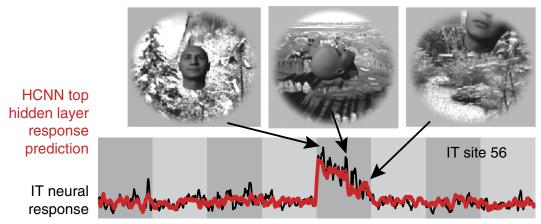


Figure from Cadieu et al. 2014 paper

Comparing Deep Networks and Neural Data high-level "object" area IT



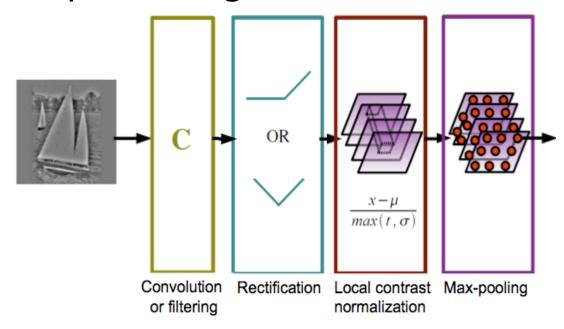
Test images (sorted by category)

From Yamins, DiCarlo 2016; 2014

- Comparison of single IT site (1-3 neurons) response to top layer of a deep convolutional neural network
- Allows linear combination of model units to capture neural data
- Explains around 50 percent of variance (goodness of fit divided by trial by trial variability)

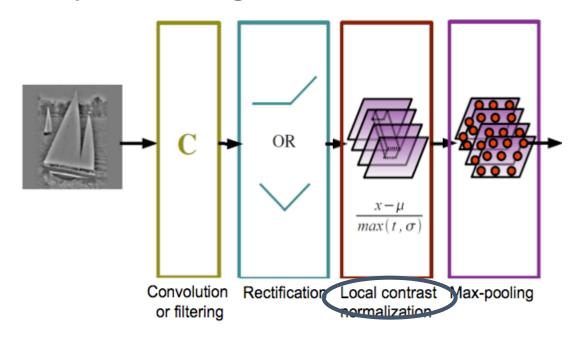
Comparing Deep Networks and Neural Data Mid and lower cortical area

- Deep networks set goal (e.g., object recognition) at the top of the network. How similar are middle and lower layers to middle and lower cortical areas in the brain?
- V1: Cadena, Bethge et al., PloS Comp Biology, 2019
- V4 and shape representation: Pospisil, Pasupathy, Bair 2015
- V2 and texture representation: Laskar, Sanchez-Giraldo, Schwartz, arXiv 2018



- Unlike efficient coding approaches, architecture is set rather than derived from computational principles
- The importance of nonlinearities

(Figure from Lee NIPS 2010 workshop; Jarrett, LeCun et al. 2009)



- Unlike efficient coding approaches, architecture is set rather than derived from computational principles
- The importance of nonlinearities

(Figure from Lee NIPS 2010 workshop; Jarrett, LeCun et al. 2009)

More recently: Other types of normalization for various purposes:


- local normalization in Alexnet, 2012: normalizing groups of 5 neighboring (spatially overlapping) units.
- batch normalization in Ioffe and Szegedy, 2015: normalize by mean and standard deviation in a single neural unit for a batch (over time)
- layer normalization in Ba et al., 2016: normalize by mean and standard deviation of all units in a given layer
- Normalization in Ren, Zemel, ICLR 2017 to improve object recognition
- Sanchez Giraldo and Schwartz, 2019; modeled after primary visual cortex surround normalization

More recently: Other types of normalization for various purposes:

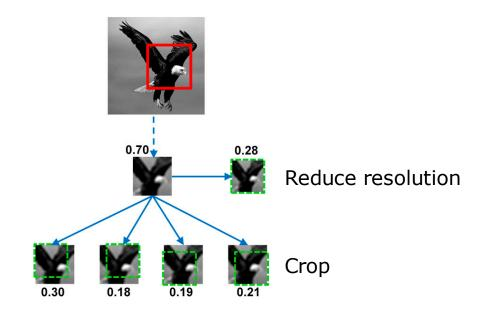
- local normalization in Alexnet, 2012
- batch normalization in Ioffe and Szegedy, 2015
- layer normalization in Ba et al., 2016
- Normalization in Ren, Zemel, ICLR 2017
- Typically more restricted than some of the normalizations used in cortical modeling
- But face some similar questions: How to choose what unit activations to normalize by



Ullman et al., 2016; reduced configurations



Ullman et al., 2016; reduced configurations



Ullman et al., 2016; reduced configurations









(a) Texture image

81.4% Indian elephant

10.3% indri

8.2% black swan

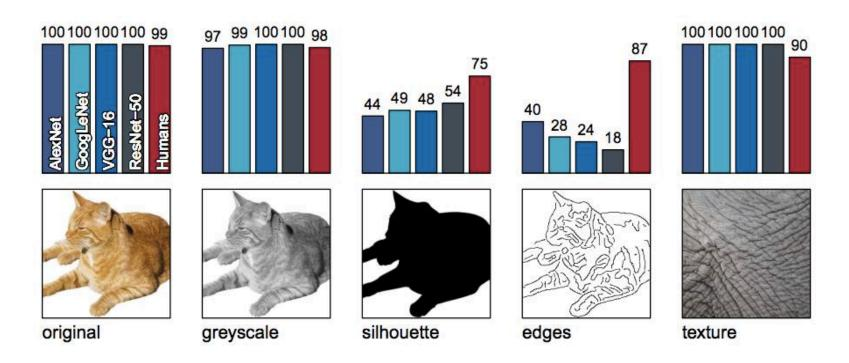


(b) Content image
71.1% tabby cat
17.3% grey fox
3.3% Siamese cat



(c) Texture-shape cue conflict
63.9% Indian elephant
26.4% indri
9.6% black swan

Geirhos, Bethge et al. 2018



Geirhos, Bethge et al. 2018

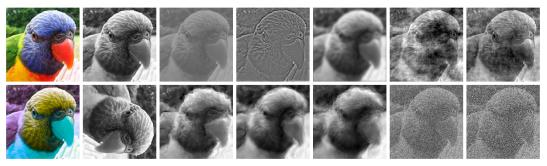


Figure 2: Example stimulus image of class bird across all distortion types. From left to right, image manipulations are: colour (undistorted), greyscale, low contrast, high-pass, low-pass (blurring), phase noise, power equalisation. Bottom row: opponent colour, rotation, Eidolon I, II and III, additive uniform noise, salt-and-pepper noise. Example stimulus images across all used distortion levels are available in the supplementary material.

Geirhos, Bethge NIPS 2018

The recent excitement about neural networks

Francis Crick

The remarkable properties of some recent computer algorithms for neural networks seemed to promise a fresh approach to understanding the computational properties of the brain. Unfortunately most of these neural nets are unrealistic in important respects.

Crick; 1989 about back-propagation; see also recent: Bengio, Lee, Bornschein, and Lin (2016), Hinton (2016), and Marblestone, Wayne, and Kording (2016)

Deep learning in your phone app





See Gatys et al. 2015: Separating content and style in a deep network



Deep learning in your phone app





See Gatys et al. 2015: Separating content and style in a deep network



SUMMARY POINTS

- 1. Neural networks are brain-inspired computational models that now dominate computer vision and other AI applications.
- 2. Neural networks consist of interconnected units that compute nonlinear functions of their input. Units typically compute weighted combinations of their inputs followed by a static nonlinearity.
- 3. Feedforward neural networks are universal function approximators.
- 4. Recurrent neural networks are universal approximators of dynamical systems.
- 5. Deep neural networks stack multiple layers of nonlinear transformations and can concisely represent complex functions such as those needed for vision.
- 6. Convolutional neural networks constrain the input connections of units in early layers to local receptive fields with weight templates that are replicated across spatial positions. The restriction and sharing of weights greatly reduce the number of parameters that need to be learned.
- 7. Deep convolutional feedforward networks for object recognition are not biologically detailed and rely on nonlinearities and learning algorithms that may differ from those of biological brains. Nevertheless they learn internal representations that are highly similar to representations in human and nonhuman primate IT cortex.
- 8. Neural networks now scale to real-world AI tasks, providing an exciting technological framework for building more biologically faithful models of complex feats of brain information processing.

FUTURE ISSUES

- 1. We will build neural net models that engage complex real-world tasks and simultaneously explain biological brain-activity patterns and behavioral performance.
- 2. The models will have greater biological fidelity in terms of architectural parameters, nonlinear representational transformations, and learning algorithms.
- 3. Network layers should match the areas of the visual hierarchy in their response characteristics and representational geometries.
- 4. Models should predict a rich array of behavioral measurements, such as reaction times for particular stimuli in different tasks, similarity judgments, task errors, and detailed motor trajectories in continuous interactive tasks.
- 5. New supervised learning techniques will drive neural networks into alignment with measured functional and anatomical brain data and with behavioral data.
- 6. Recurrent neural network models will explain the representational dynamics of biological brains.
- 7. Recurrent neural network models will explain how feedforward, lateral, and feedback information flow interact to implement probabilistic inference on generative models of image formation.

Summary

- Deep learning only very loosely designed to mimic brain hierarchy
- Supervised, discriminative approaches can intriguingly explain some aspects of cortical neural areas
- Intriguing, but interpretability issues; perceptual failures
- Supervised uses fixed architecture; task set at the very top
- Recent work on lower and mid level areas
- What about nonlinearities? Surround context? Adaptation?
 Recurrent connections?
- What computations are important?
- Perceptual "failures"
- Advantages of unsupervised (e.g., efficient coding) versus supervised (task-based) approaches

Deep learning software

- Berkeley Caffe (visual models); now also Caffe2
- Google TensorFlow
- Theano
- Keras on top of TensorFlow, Theano
- Web browser demo: http://cs.stanford.edu/people/karpathy/convnetjs/index.html

All have Python interface, Caffe has Python/Matlab interface

Flexibility versus modifying existing frameworks

See some comparisons here:

http://deeplearning4j.org/compare-dl4j-torch7-pylearn.html